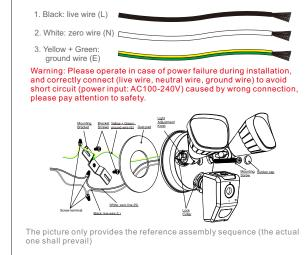


# 80x80mm 折叠式 128g铜版纸



Installation Diagram Of American Standard



Package list: Smart flood light x1, instruction x1, Bracket / screw X1,

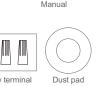


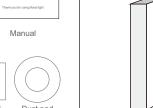






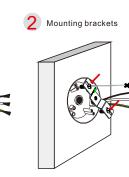


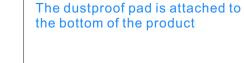


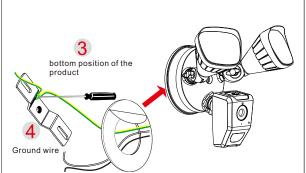


**Bracket installation** 

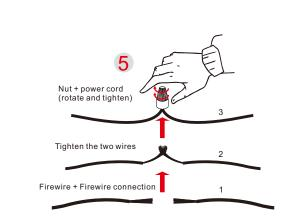
1 There is a junction



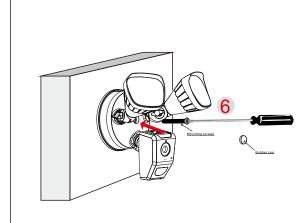




### Power cord connection diagram

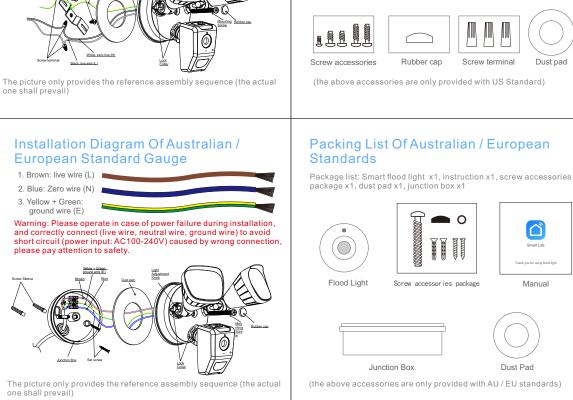


## Tighten the screw

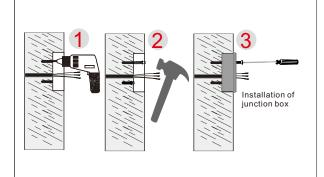


Q

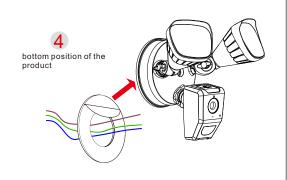




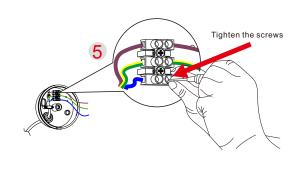
#### Steps for wall mounting junction box



The dustproof pad is attached to the bottom of the product



#### Power cord connection diagram



#### Tighten the screw

